



TRAIN WHILE PRODUCING. CONCEPT TURN 460

CNC training with industrial performance

TURNING EMCO-WORLD.COM

CONCEPT TURN 460

After the Redesign the Concept Turn 460 is equipped with a hydraulically actuated, programmable tailstock – In combination with a C axis, driven tools and digital drive systems, the function and performance of the Concept Turn 460 is in accordance with state-of-the-art industrial machines. Furthermore, with its interchangeable control system WinNC, it is perfectly adapted to the requirements of training situations today.

1 TOOL TURRET

12 stations VDI 30 axial Six stations driven upon request Milling of polygons Synchronized thread cutting

2 WORK AREA

Best possible ergonomics Unobstructed chip fall Completely covered guideways

3 MACHINE COVERS

Comprehensive protection against flying chips 100 % cooling medium tight Optimal vision in the work area Large door safety glass

4 SPINDLE

High drive power Thermo-stable assembly Large rotational speed range Spindle connection A2-5 Maximum bar Ø 45 mm



Hand wheel (Stainless steel)



Geared wheel (Stainless steel)

5 CONTROL UNIT

- Up-to-date digital AC controlling technology 21.5" Touchscreen
- MOC: integrated PC
- WinNC concept: all standard NC controls on one machine
- Multifunctional handwheel



PC keyboard with PC mouse






[Engineering]

Highlights

- Universal applications
- Digital drive engineering
- Hydraulically actuated, programmable tailstock
- Extraordinary dynamics
- Optimal thermostability
- High processing accuracy
- Compact machine assembly
- Made in the Heart of Europe



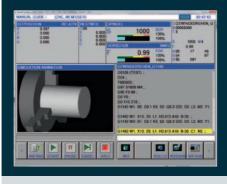
Hydraulically actuated, programmable tailstock

[Interchangeable Controls]

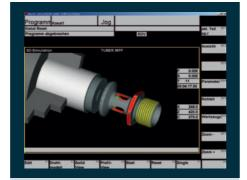
The concept of the interchangeable control unit, which can be fitted to all Concept machines, is unique. It enables the user to be trained on all CNC industry controls that are common on the market needing just one machine. The result: The CNC technicians can be applied more flexibly, which provides a significant competitive advantage for both the company and employees.



The change to a different control system is carried out within a minute by calling up the respective software.



WinNC for Fanuc 31i-B including Manual Guide i as an expansion to the known WinNC controls



Simulation suitable for training using Win3D View

[Easy2control: New control concept]

The machine is equipped with the latest software of the interchangeable control, with which control specific and machine keyboards of the WinNC can be displayed on a 16:9 Full-HD screen – Easy2control. The different panels for machine, control and quick access can be switched via tabs. The buttons and rotary knobs can either be operated by using the mouse or directly on the keys and switches on the touchscreen.



Options

- Chip conveyor
- 3 jaw chuck 170 mm
- Collet chuck 173E
- Automatic door
- Integration into FMS or CIM systems
- Attractive tool package
- Part collecting device
- Driven tools

[Workpieces]

- **1** CONTOUR MILLING ON THE FACE SIDE
- **2** CONTOUR MILLING ON THE LATERAL SURFACE
- METRIC THREAD M16 X 1
- 4 MILLING OF HEXAGON PIECES

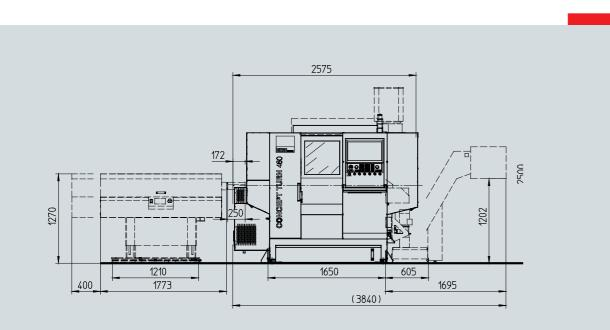


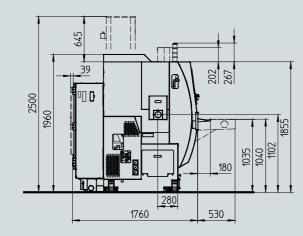


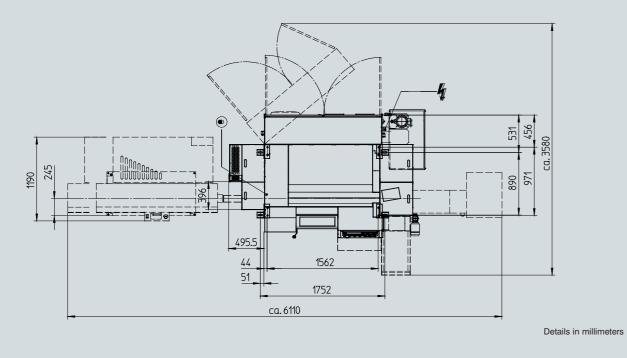
Part collecting device (Options)

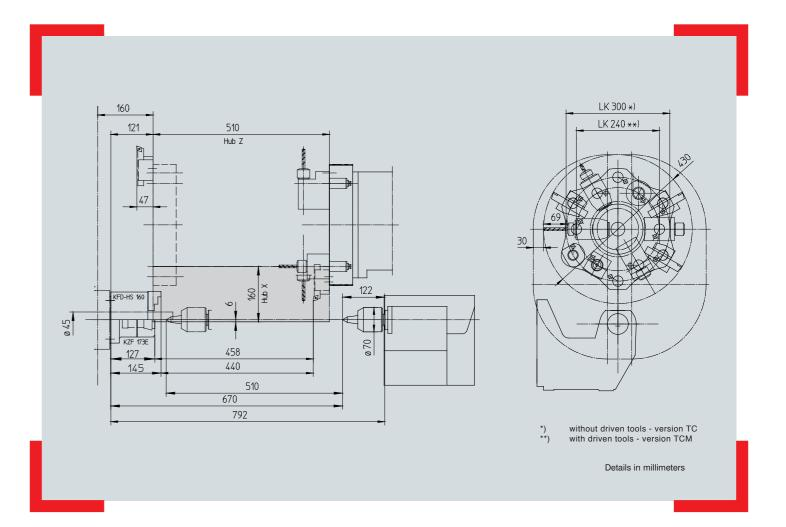
Machine layout

Work area

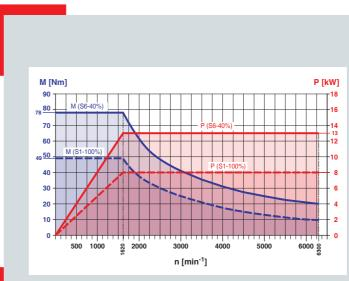




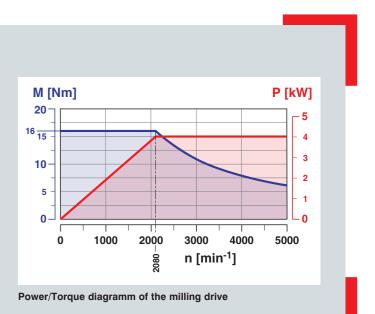




Performance



Power/Torque diagramm of the main spindle





CONCEPT TURN 460 Technical Data

Work area

Swing over bed	Ø 430 mm (16.9")
Swing over cross slides	300 mm (11.8")
Distance between centres (Spindle nose – tailstock centre tip)	670 mm (26.3")
Maximum turning diameter	Ø 220 mm (8.7")
Maximum turning length	510 mm (20.08")
Maximum bar diameter	45 mm (1.77")

Travel

Travel in X	160 mm (6.3")
Travel in Z	510 mm (20.08")

Main spindle

Speed range	0 – 6300 rpm
Spindle torque	78 Nm (57.5 ft/lbs)
Spindle connection DIN 55026	KK 5 (A2-5)
Spindle bearing (inside diameter)	Ø 80 mm (3.1")
Spindle bore	Ø45 / Ø 53 mm
	(1.77 / 2.1")

C axis

Resolution of the round axis	0,01°
Rapid motion speed	250 rpm
Speed	78 Nm (57.5 ft/lbs)

Main motor

Drive power	13 kW (17.4 hp)

Tool turret	
-------------	--

Number of tool positions	12
Tool holding shaft according the VDI (DIN 69880)	30
Tool cross-section for square tools	20 x 20 mm (0.78 x 0.78")
Shank diameter for boring bars	Ø 32 mm (1.3")
Turret indexing time	0.14 sec.

Driven tools DIN 5480

6
4.0 kW (5.4 hp)
16 Nm (11.8 ft/lbs)
0 – 5000 rpm

Feed drives

Rapid speed X / Z	24 / 30 m/min
	(944.9 / 1181.1 ipm)
Feed force in the X / Z axis	4000 / 6000 N
	(899.2 / 1348.8 lbs)
Acceleration time	0.1 sec.
Position variation Ps	0.003 / 0.003 mm
(according to VDI 3441) X / Z	(0.00014 / 0.00014")

Tailstock

Tailstock thrust	6000 N
Speed	20 m/min (787.4)
Taper	MK 4

Cooling equipment

Tank volume	250 liter (60.8 Gal)
Pump performance at 3.5 (optional 10 bar)	0.57 (2.2) kW (0.77 hp)

Abmessungen

Rotary axis height above the floor	1100 mm (43.3")
Machine height	1958 mm (77.1")
Machine setting up area (B X T)	2275 x 1958 mm (89.6 x 77.1")
Total weight	3300 kg (7260 lb)

EMCO WinNC-Steuerungen

FANUC Series 31i

FAGOR 8055 TC